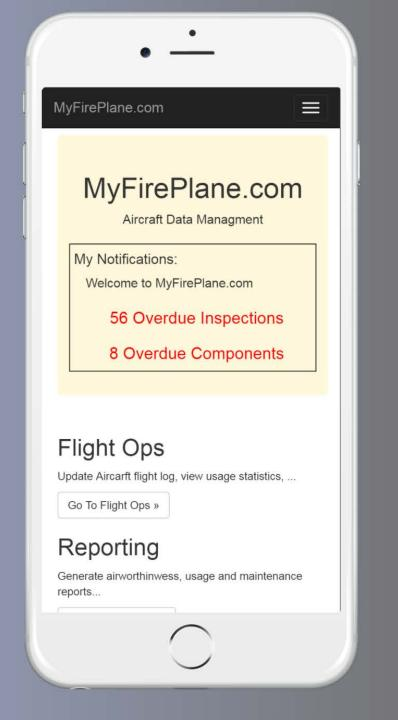
MyFirePlane.com is the app designed specifically for operators of single engine air tankers.

START NOW!



# MyFirePlane.com Quick Start Guide

Thank you for your interest in the MyFirePlane.com app!

We are striving to provide the most effective and usable app ever directly offered for single engine air tankers.

This quick start guide will guide you through the initial enrollment process. Please give it a try. Trying the app is free and we promise that it won't take more than 20 minutes.

## Step 1 – Enroll as an App User

Navigate to the login screen.



Register as a new User.

MyFirePlane.con	ງ Navigation Aircraft: ເ
Log in. Use a local account	to log in.
User name	
Password	
	Remember me?
Register if you don't have	

Register as a new User.
Please don't forget your password!

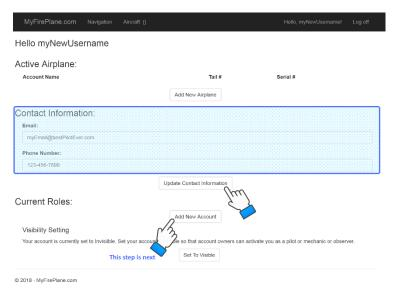
MyFirePlane.com	Navigation	Airc		
Register. Create a new accour	ıt.			
User name	myNewUsername			
Password	•••••			
Confirm password	•••••			
	Register			
© 2018 - MvFirePlane.com				

#### **Step 2 – Create an Account**

A bit about yourself...

Please enter and update your email and phone information.

This is for contact and recovery only. We promise we won't sign you up for 50 subscriptions to Vibe™ Magazine.

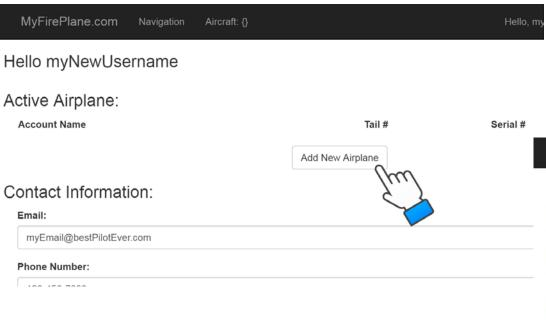


Accounts are the containers that hold all of your data. Within your account, you can register aircraft and authorize other users to view or modify your data.

MyFirePlane.com	Navigation	Aircraft: {}	Hello, myNewUsername!	Log off
			Add New Account	
Account Name:  Putting Out Fires Aviat	ion inc			
Putting Out Fires Aviat	IOH IIIC		Add Account	
			Just	
2018 - MyFirePlane.com				

### **Step 3 – Add an Airplane**

From the user configuration screen, select "Add New Airplane".

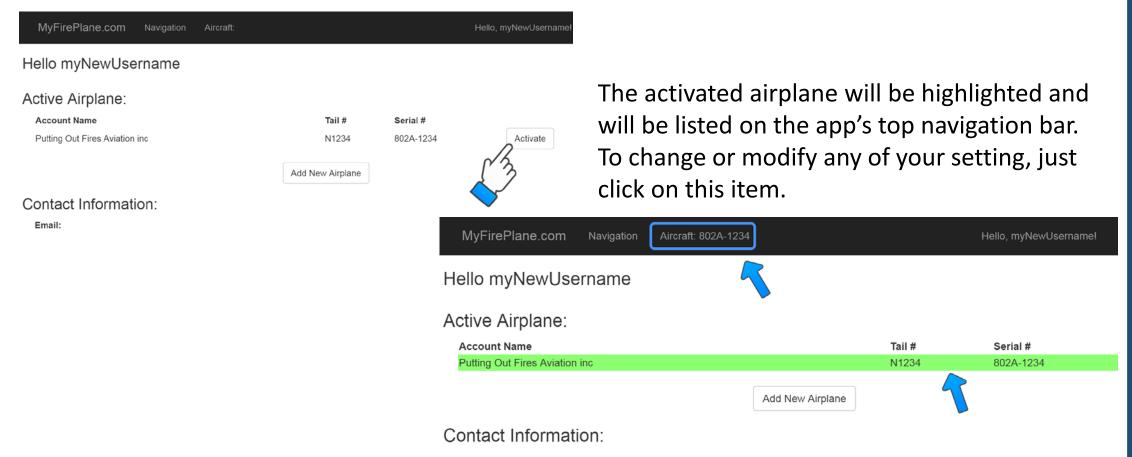


Enter in basic information about your airplane and then click "Add Airplane".

MyFirePlane.com	Navigation	Aircraft:		Hello, myNewUsernameI	Log off
		Add New Airpla	ane Worksheet		
Select Account					
Putting Out Fires Aviation	on inc				•
Serial Number:					
802A-1234					
Registration / Tail Numb	er:				
N1234					
Aircraft Type					
802A					•
Date of Manufacture:					
02-07-2006					
		Add A	hirplane MM		
018 - MyFirePlane.com					

#### **Step 4 – Activate an Airplane**

You can have multiple airplanes in an account. As a user, you can also have multiple accounts. Activate the desired airplane by clicking "Activate".



# Step 5 – Takeoff...

That's it. You now have an active account and airplane in the MyFirePlane.com app.

Your account is in basic mode so you will only have access to the flight log, weight and balance and a few other useful tools.

To change this, simply go to you user configuration screen and then to the account configuration screen.

Thank you for your time and please don't hesitate to contact us if you have any problems or have any suggestions .. or just want to say hi.

